

## To Infer or

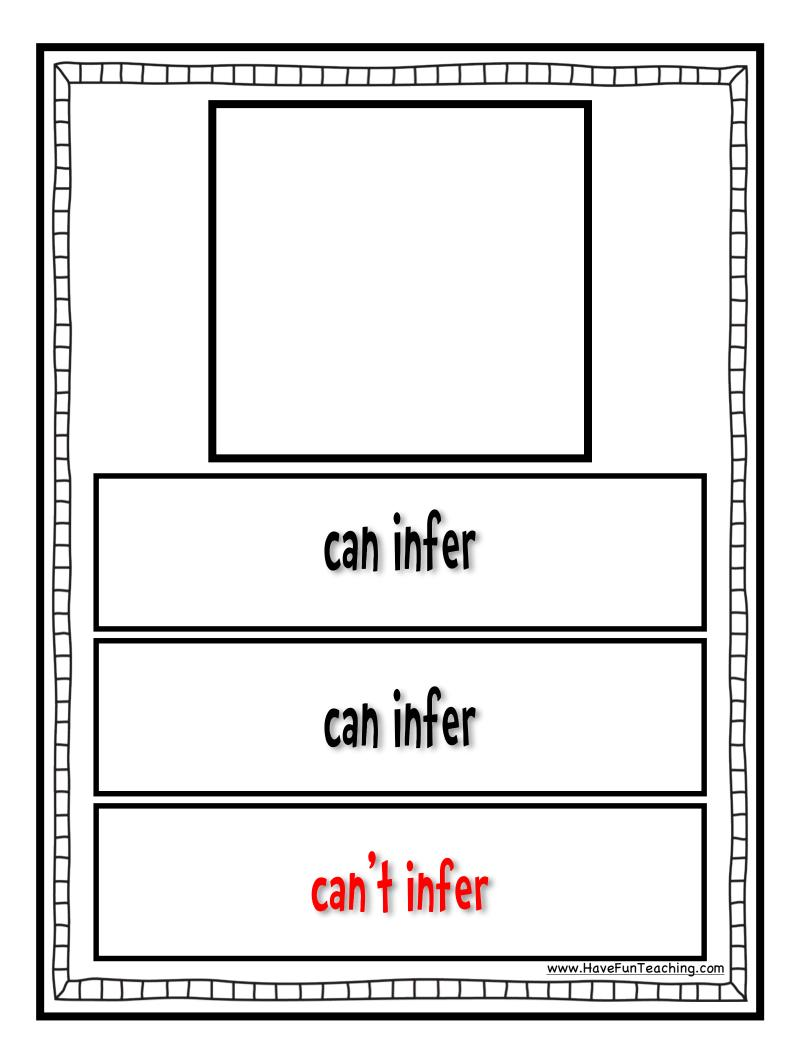
## Not To Infer


Use your knowledge and information from pictures to practice making inferences.


Place the inference mat in front of you and select a picture card. Find the letter on the picture card and the three inference cards with the same letter.

Look at the picture and read the three inferences. Using clues from the picture and your own knowledge, decide which two statements you <u>can</u> infer from the picture and statement you <u>can't</u> infer.

www.HaveFunTeaching.com







Someone is having a birthday party He is happy Today is his 6th birthday A She likes to go swimming B Her family is going to the beach B She knows how to swim

С	It is raining outside
С	The ground is wet
С	It is a sunny day
D	Something spilled on the floor
D D	Something spilled on the floor  He likes to clean

They are scared of the ride E They are friends E They ate cotton candy after E She is going on a trip F She is travelling to a different country She is going with a friend

He is going to write a story G He wants to be a firefighter when he grows up G He is in the third grade G He is going to school H He is carrying books H He is getting on the school bus

Name	
<b>Directions:</b> Record the letter of your inference card. Write down the two inference. Iooking at the picture. Then, write down your reason for making each inference.	nference card. Write down the two inferences you made after 'n your reason for making each inference.
Inference Picture	ure
Inference #1	Reason
Inference #2	Reason
	www.HaveFunTeaching.com